

## OIL PUMP TYPE AT2 GEAR SIZES 45-55-65-75-95

# This is a general specification leaflet; for specific applications not covered herein, contact Suntec.

The SUNTEC **AT2** oil pump features 2 mode pressure operation and incorporates a blocking solenoid valve with in-line cut-off function. Switching between low and high modes is assured by a 2nd integral solenoid valve.

## APPLICATIONS

- Light oil.
- Two firing rates (with a sole nozzle line).
- One or two-pipe system.

#### PUMP OPERATING PRINCIPLE

The gear set draws oil from the tank through the built-in filter and transfers it to the nozzle line via the cut-off solenoid valve. Pressure regulation is assured by two spool valves, one for each pressure mode.

Switching between low and high pressure is assured by a "normally open" by-pass solenoid valve. When this solenoid is non-activated, a by-pass channel is open, allowing the normal functionning of the low pressure regulating valve which sets the nozzle pressure. When this solenoid is activated, the by-pass channel is closed, thus pressure will build up on both sides of the low pressure regulating valve eliminating its effect, and the high pressure regulating valve now determines the nozzle pressure.

The blocking solenoid valve of the nozzle line is of the "normally closed" type.

This design ensures extremely fast response and the switching can be selected according to the burner operating sequence and is independant of motor speed.

When this solenoid valve is non-activated, the valve is closed and all oil pressurised by the gear set passes through the regulators to suction or to the return line, depending upon pipe arrangement.

As soon as this solenoid is activated, oil passes to the nozzle line at the pressure set by the pressure regulating valves.

In two pipe operation, the by-pass plug must be fitted in the return port, which ensures that the oil dumped by the regulating valves is returned to the tank and the suction line flow is equal to the gear set capacity. Bleeding in two pipe operation is automatic (it is assured by a bleed flat on the pistons), but it may be accelerated by opening a pressure port.

In one pipe operation, the by-pass plug must be removed, and the return plugged. Oil which is not required at the nozzle is returned directly to the gear inlet via the pressure regulating valves, and the suction line flow is equal to the nozzle flow. A pressure port must be opened to bleed the system.

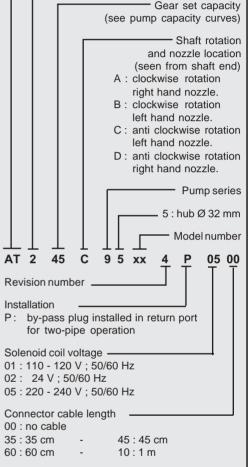
A	Γ2
---	----

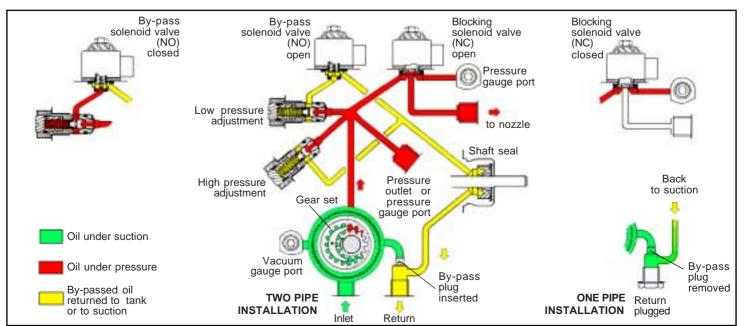
AT2 - 11 - Ed 9 - June 2003

#### PUMP IDENTIFICATION

(Not all model combinations are available Consult your Suntec representative)

AT : Pump for two mode operation (one nozzle line and two pressure modes) with integral in-line solenoid cut-off 2 : Standard model





ONQŠU ÚUQÚ"[ÉTUŠÖUÓÚÜQ€ËEFËD] àä" [GDѦä¦[à] ~~`àäÏËDÈÉFÈÉÉFFÉFccccÉaâā;[]à[•ɇ|E|&a[ĭǎ[àM äâā;[ɇ|

General	
Mounting	Hub mounting according to EN 225.
Connection threads	cylindrical according to ISO 228/1
Inlet and return	G 1/4
Nozzle outlet	G 1/8
Pressure gauge port	G 1/8
Vacuum gauge port	G 1/8
Valve function	Pressure regulation.
Strainer	open area : 6 cm <sup>2</sup> (AT2 45/55/65)
	20 cm <sup>2</sup> (AT2 75/95)
	opening size :150 µm
Shaft	Ø 8 mm according to EN 225.
By-pass plug	inserted in return port for two-pipe system ;
	to be removed from return port with a 4 mm Allen key
	for one pipe system.
Weight	1,3 kg.
-	-

#### **Hydraulic Data**

TECHNICAL DATA

	Nozzle pressure range*	Delivery pressure settings*
Low mode :	8 -15 bars	9 bars
High mode :	12 - 25 bars	22 bars
* AT2 75/95 : µ	pressure obtained with a 12 GPH nozzle.	

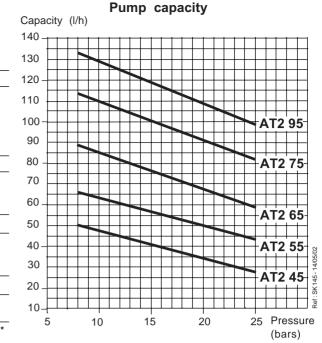
Other ranges available on request , refer to the specified range of the particular fuel unit.

Operating viscosity	2 - 12 mm²/s (cSt)
Oil temperature	0 - 60°C in the pump
Inlet pressure	2 bars max.
Return pressure	2 bars max.
Suction height	0,45 bars max. vacuum to prevent air separation from oil.
Rated speed	3600 rpm max.
Torque (@ 45 rpm)	0,10 N.m (AT2 45/55) - 0,12 N.m (AT2 65) 0,14 N.m (AT2 75) - 0,20 N.m (AT2 95)

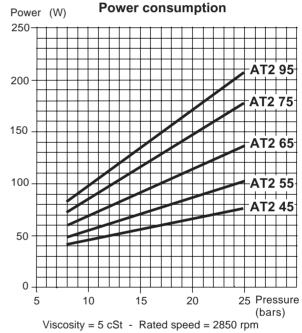
## Solenoid valve characteristics

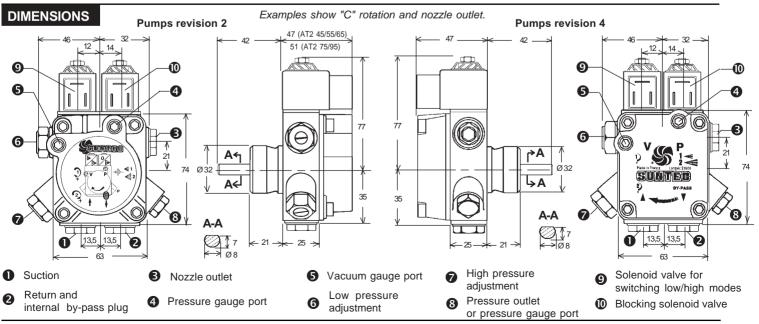
Voltage 220 - 240 or 110 - 120 or 24 V; 50/60 Hz	
•	
Consumption 9 V.A (@ voltage = 230 or 110 or 24 V)	
Ambient temperature 0 - 60°C	
Maximum pressure 25 bars	
Certified TÜV Nr stamped on pump body.	
Protection class IP 54 according to EN 60529, when used with	
SUNTEC connector cable.	

Connector characteristics (refer to data sheet : "Connectors")



Viscosity = 5 cSt - Rated speed = 2850 rpm Data shown take into account a wear margin. Do not oversize the pump when selecting the gear capacity to ensure the optimum operation of the (NO) solenoid valve (switching low/high mode).





We reserve the right to change specifications without prior notice.

AT2 - 11 - Ed 9 - June 2003